Online Tariff Publishing System (OTPS) CMA Public User Guide v3.0.2

User can access OTPS ADMIN via the following links to the Staging/Testing and Production systems:

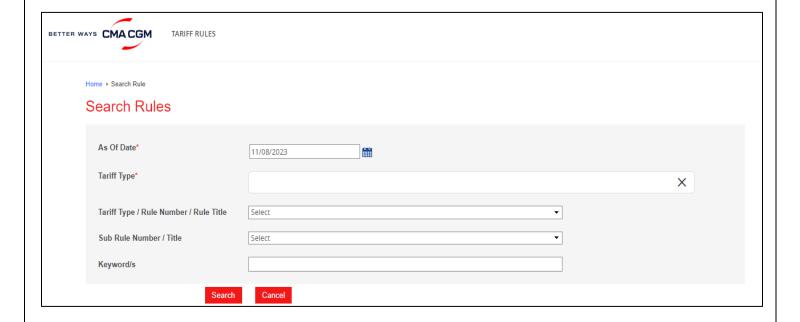
STG: - https://tariff-stg.cma-cgm.com/otps/rulesSearch

PROD: - https://tariff.cma-cgm.com/otps/

TARIFF RULES:

The Search Rules Page open as the Home Page of CMA Public Website.

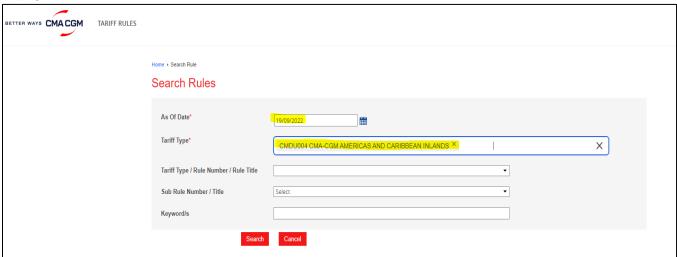
If you click on the Tariff Rules Tab it will redirect to the same Search Rule Page



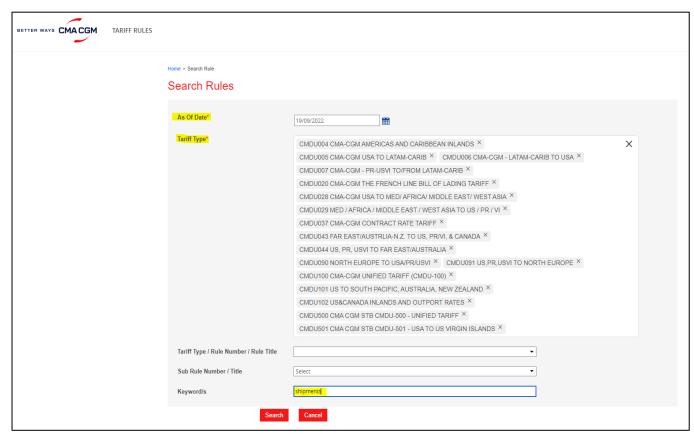
Click on "Search" under "Rule Tariffs List and search" section. Page will redirect to Search Rule page.

- 1. In this section you can only view and search tariff rule.
- 2. In this page 'As of date' & 'Tariff type' fields are mandatory.
- 3. User need to select at least one tariff type from dropdown.
- 4. User can select multiple tariff types.
- 5. To select all tariff type user can click CTRL + A from keyboard.
- 6. button to clear the selected tariffs.

> With input 'As Of Date' & 'Tariff Type' after clicking 'Search' button system will re direct to Rule List page



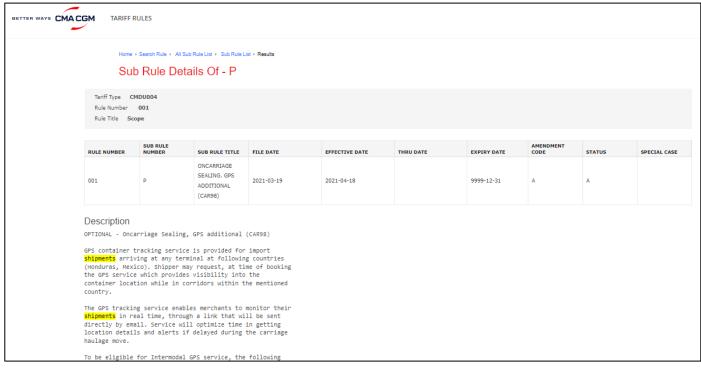
> User can search subrules by using keyword in OTPS CMA PUBLIC website.



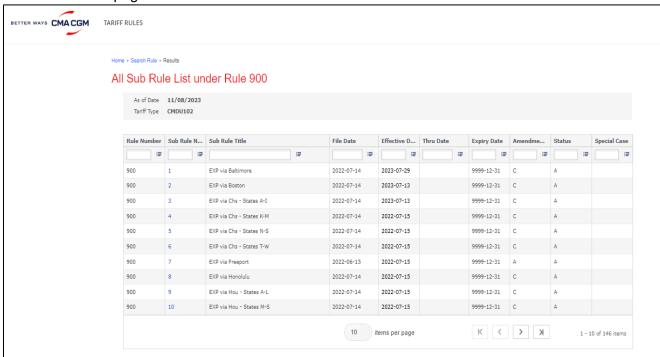
- > To use keyword functionality user need to select 'As of date', 'Tariff Type' and need to provide keyword (minimum of 3 characters).
- After clicking on "Search" button system will redirect to search result page.
- User can view results in 2 different views
 - 1. List
 - 2. Table



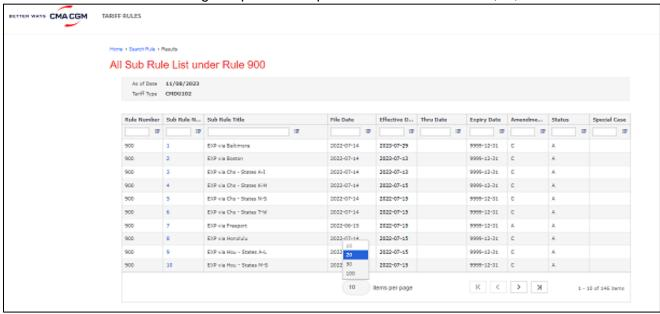
Searched keyword marked as yellow color in Subrule details page.



> With input 'as of date', 'Tariff type', 'Rule number' after clicking 'Search' button system will re direct to All Sub Rule List page.



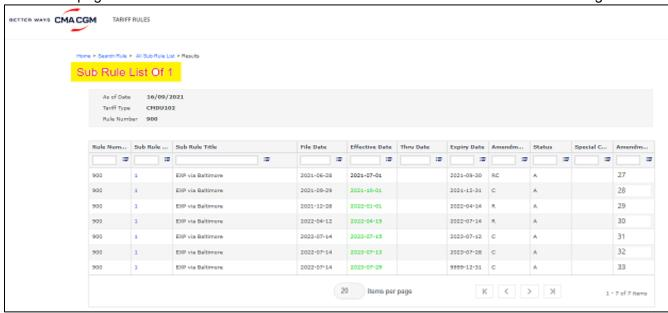
➤ User can choose Items Per Page as per their requirement from the list of 10,20,50 and 100



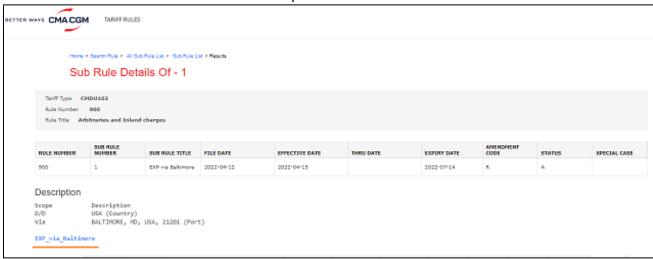
With input 'as of date', 'Tariff type', 'Rule number' & 'sub rule number' after clicking 'Search' button system will redirect to Sub Rule Details page if only one subrule exists.



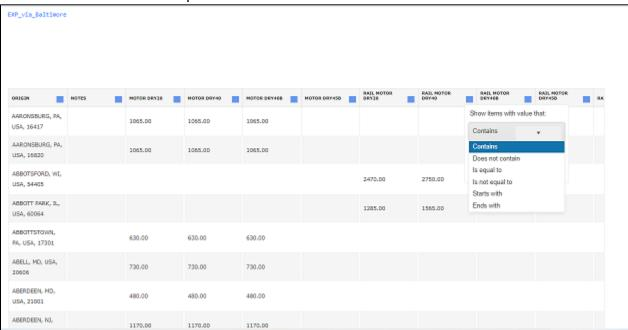
If multiples subrules with same subrule number (future subrules) available, system will redirect to subrule list page of selected subrule number. Future Subrule's effective date will marked in green color.



➤ If any subrule contains PDF / CSV, then link text inside subrule details contain marked as blue color. User can click on link text and download the pdf /csv file.



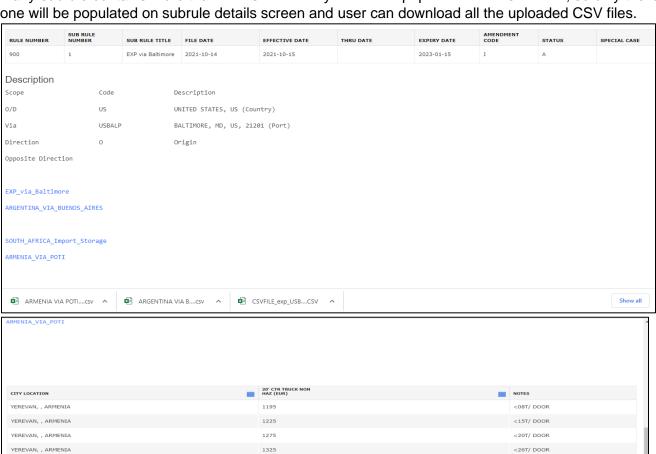
User can also able to see the data of the CSV files uploaded below the CSV link in table format and can filter the column data as per their need.



User can see the filtered data column in dark blue color when compared to other unfiltered light blue columns



If any subrule contains more than one CSV then system can't populate all the CSV files, so only the last one will be populated on subrule details screen and user can download all the uploaded CSV files.



1275

1325

YEREVAN, , ARMENIA

YEREVAN. . ARMENIA

YEREVAN. ARMENTA YEREVAN, , ARMENIA

